

IT tools in the CENELEC environment

Mélanie Herfurth











Agenda



- 1. Collaboration Platform (CP)
- Expert Management System (EMS)
- 3. Committee Internal Voting (CIV)







IT tools in the CENELEC environment



1. Collaboration Platform









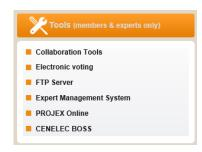


- Direct link: https://collaborate.iec.ch/
- Via the CENELEC homepage > Tools section:
- Login: IEC = CENELEC = some National









- Your personal lists depends on your access permissions given via Expert Management System (EMS)
- Access:
 - CCMC: Technical Body Officers & observers (Affiliates, Partners, EC, ...)
 - National Committee (NC) admins: national experts











Accesses

- Editor: full write access (Officers, CCMC staff)
 - can create folders,
 - upload documents,
 - move or delete all folders or documents.
- Author: limited write access (NC officials, Members, Observers)
 - can create folders,
 - upload documents,
 - move or delete own folder or documents
- Reader: reading access only (National Participants)



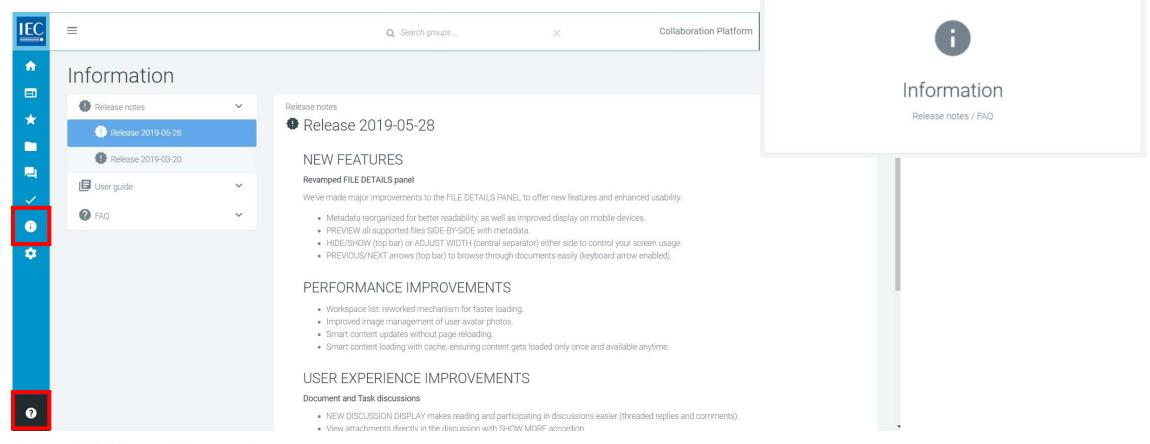








Information

















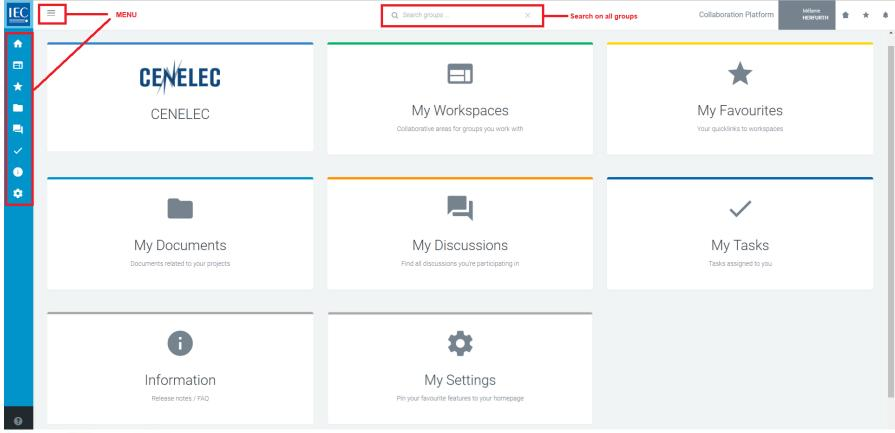








How to access your TC?



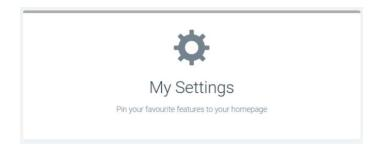




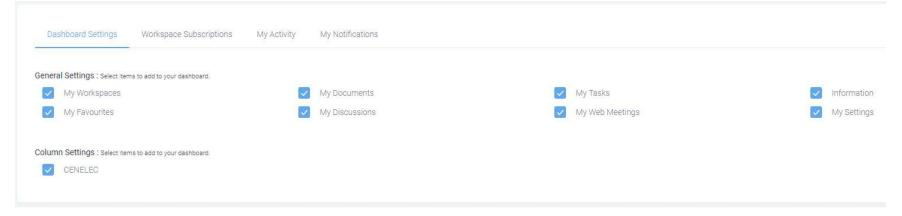




How to arrange your workspace?









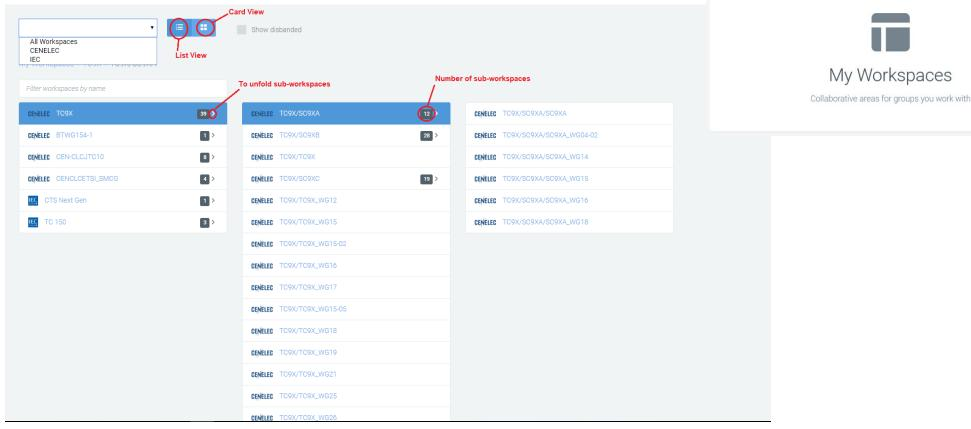








What is on my workspace?





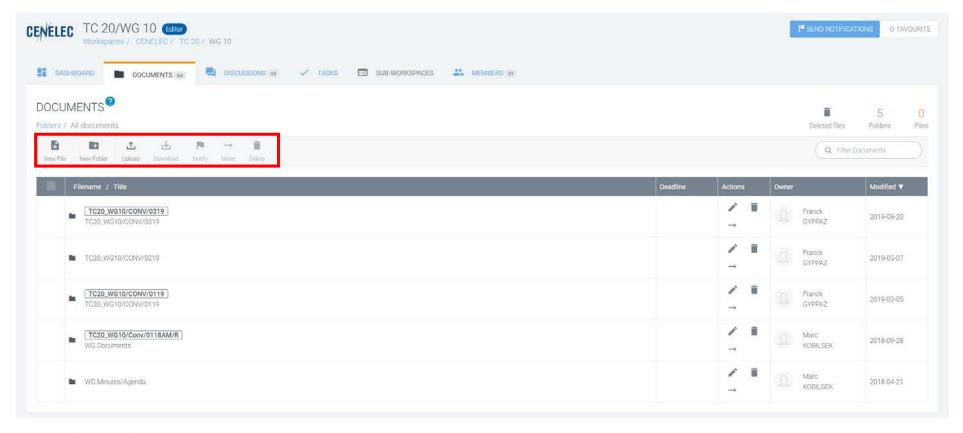








Possible actions on documents & folders













Possible actions on documents & folders

- Folders
 - Edit a folder name
 - Edit a folder reference
 - Move a folder
 - Delete a folder (any folders if you an Editor & only your folders if you are an Author (1)

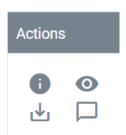
Actions

- Files
 - Download/upload
 - Notify
 - Copy link to document
 - Edit metadata
 - Add a new version
 - Preview file & view metadata
 - Start a discussion on a file









IT tools in the CENELEC environment



2. Expert Management System (EMS)











- What? Access to administration of
 - Collaboration Platform
 - **CENELEC** website
 - CENELEC online voting

- Where?
 - CENELEC Homepage
 - Link: http://www.iec.ch/dyn/expert



- **How?** Same password as Collaboration Platform (CP)
 - > Consequently: all CP users have access to EMS, but depending on roles & responsibilities particular information is available
- Contains:
 - Lists of users
 - Access & permissions











What is it used for?

- <u>CCMC admin</u>: creation of new accounts + access rights for chairpersons, convenors, secretaries and observers
- NC's: appoint national users in technical bodies → add, delete, modify for their own country
- <u>TC/SC Officers</u> (Chairman, Secretary, Assistant Secretary) → view and export complete information for experts in own committee
- All users: edit own personal profile





















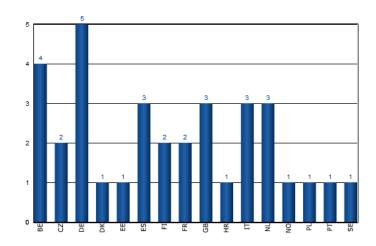
Access to information

- For all users:
 - Your personal details
 - Full name and e-mail address of members of your committee
 - Names only for all other committees that you are not related to
- Information about committees:

Graphical overview:

For technical committees Experts by NC Experts by WG For Working Groups Experts by NC

TC 20/WG 09 - Distribution of experts by National Committee













Your personal details

Accessible via:

MY ACCOUNT My personal details

Functionalities

- change your password → Change password
- edit your personal information
- access to different tabs: CLC Roles, CLC Other and CLC Perms

IEC Roles IEC Perms CLC Roles CLC Other CLC Perms











Understanding the different tabs

Details IEC Roles IEC Perms CLC Roles CLC Other CLC Perms

- CLC Roles = technical committees, accessible via the Collaboration Platform
- CLC Other = specific management committees or documents repository, accessible via the Collaboration Platform
- CLC Perms = access to standards (drafts/published standards) on CENELEC website
 # Collaboration Platform



IT tools in the CENELEC environment



3. CENELEC Committee Internal Voting (CLC CIV)











Similar to the CIB = CEN Committee Internal Voting



- Login: IEC = CENELEC = some National
- Access:
 - Default: Vote Owner = TC/SC Secretaries, Assistant Secretaries, BTTF Convenors
 - National Committee (NC) admins: Voter = representatives of CENELEC National Committees
 - CCMC: Commenter = Partners, external liaison organizations, CLC Consultants





- Direct link: http://www.iec.ch/clcvotes
- Via the CENELEC homepage > Tools section: Electronic Voting





- Login: IEC = CENELEC = some National
- User guide on the CENELEC Website: Members & Experts > Resource Area > Manuals





















How to create a Vote

Click on the Add button

Your personal list shows all committees for which you have been granted access

permissions (see EMS)



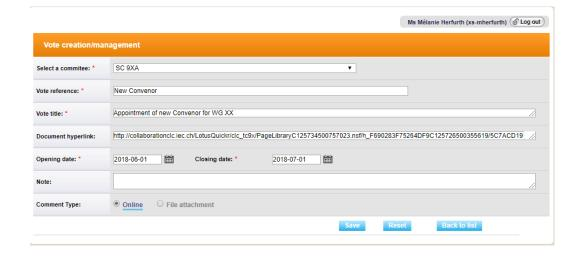






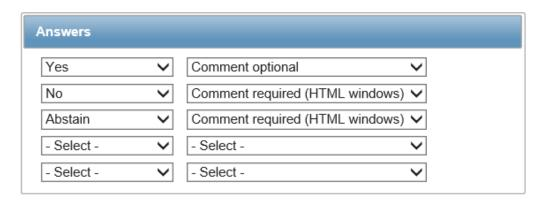


Fill in the metadata



Create the questions & answers







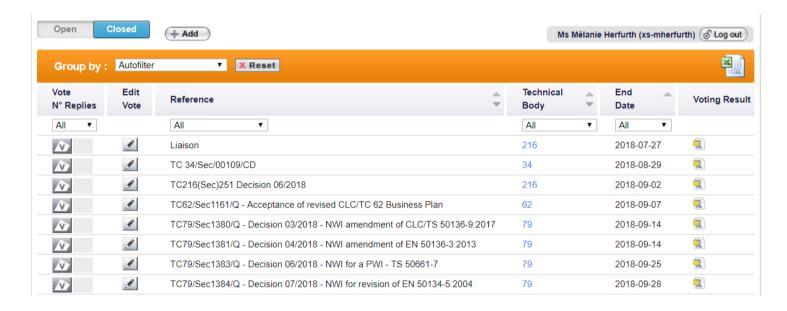








Download the results as a zip file











Notifications

- Opening of the vote
- 4 weeks & 1 week before the deadline
- Closure of the vote

CENELEC This email has been generated from CENELEC Committee Internal Voting (CIV)

This is an automated message; do not reply to this e-mail

Dear Madam, Dear Sir

Dear Voter

Votes for the documents in the following list are closing in the next week

Committee	Reference	Title	Link	Opening date	Closing date	Status
9XA	EN 50XXX - Review	Review on EN 50XXX	{Link to voting}	2018-04-17	2018-05-24	active
9XA	BP	Draft revision of the Business Plan	{Link to voting}	2018-04-19	2018-05-24	active
9XA	prEN 50XXX 1st working draft	prEN 50XXX 1st working draft for comments	{Link to voting}	2018-04-23	2018-05-24	active

To cast a vote and/or submit a comment, please log-in on the Documents open for Vote page.www.iec.ch/clcvotes

Note on your Comments:

Please note that comments will only be taken into account if:

the comment form has successfully been uploaded and you have received an e-mail notification, approximately 20 minutes after the file was uploaded, confirming that your file has been accepted by the system

For content issues, please contact the responsible Secretary.

For technical/functional issues, please contact the CENELEC Helpdesk (itsupport@cencenelec.eu)

Thank you and best regards.











Thank you! Questions?

Mélanie Herfurth

itsupport@cencenelec.eu

www.cenelec.eu

Follow us















in the restaurant area







